
TransRe 2018

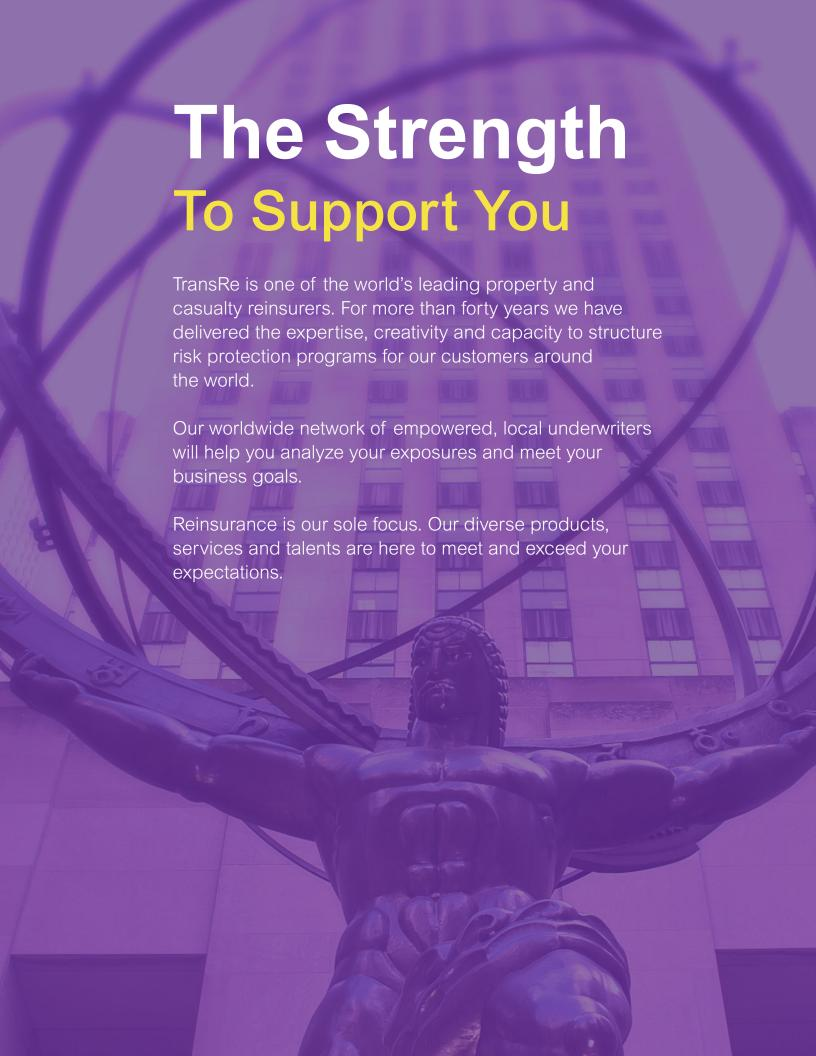
Financial Highlights



Table of Contents

The Strength To Support You	2
Ratings & Values	3
Balance Sheet Highlights	4
Underwriting Highlights	5
Strength & Diversity	6
Contacts	7





Ratings & Values

Financial Strength Ratings

Standard & Poor's Insurer Financial Strength Rating



A.M. Best Best's Financial Strength Rating



Moody's Long Term Rating





Our Value To You

Experience – The foundation of our trust based relationships

Accessibility – 600 employees, 23 offices worldwide. A global network of support

Strength – Our ability and willingness to pay claims

Innovation – Your sustainable, profitable growth is our sole objective

Expertise – The basis of our timely, value added insights and support for our customers

Balance Sheet

Highlights

ASSETS (\$ Millions)	DEC 31, 2018	DEC 31, 2017	DEC 31, 2016
Investments			
Securities at Fair Value			
Equity Securities	\$1,823	\$1,844	\$1,469
Debt Securities	9,218	10,144	10,148
Short-Term Investments	131	305	286
	11,172	12,293	11,903
Commercial Mortgage Loans	474	461	416
Other Invested Assets	394	363	367
Total Investments	12,040	13,117	12,686
Cash	928	482	461
Reinsurance Recoverables	1,001	815	345
Goodwill And Intangible Assets	83	73	55
All Other Assets	2,451	2,227	2,184
TOTAL ASSETS	\$16,503	\$16,714	\$15,731

LIABILITIES & STOCKHOLDERS' EQUITY	DEC 31, 2018	DEC 31, 2017	DEC 31, 2016
Loss and Loss Adjustment Expenses Reserves	\$9,442	\$9,128	\$8,277
Unearned Premiums	1,524	1,504	1,506
Senior Notes	391	392	392
All Other Liabilities	422	472	353
Total Liabilities	11,779	11,496	10,528
Total Stockholders' Equity	4,724	5,218	5,203
TOTAL LIABILITIES & STOCKHOLDERS' EQUITY	\$16,503	\$16,714	\$15,731

Underwriting

Highlights

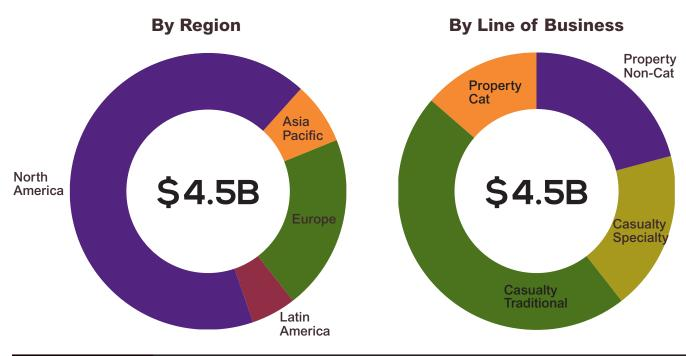
UNDERWRITING PERFORMANCE	2018			2017
(\$ Millions)	Property	Casualty/Other	Total	Total
Premiums Written:				
Gross	\$1,533	\$2,918	\$4,451	\$4,211
Net	1,169	2,800	3,969	3,810
Net Premiums Earned	1,177	2,762	3,939	3,809
Net Loss and LAE:				
Current Year (ex Catastrophes)	(671)	(1,964)	(2,635)	(2,454)
Current Year Catastrophe Losses	(482)	(18)	(500)	(581)
Prior Years	85	181	266	249
Total Net Loss and LAE	(1,068)	(1,801)	(2,869)	(2,786)
Commissions, Brokerage & Other Underwriting Expenses	(385)	(898)	(1,283)	(1,287)
Underwriting Profit	(\$276)	\$63	(213)	(264)
Net Investment Income			327	312
Net Realized Capital Gains & OTTI ¹			(123)	(5)
Other Income			19	15
Other Operating Expenses			(44)	(55)
Amortization of Intangible Assets			2	5
Interest Expense			(27)	(27)
Earnings Before Income Taxes			\$(59)	\$(19)

¹includes change in fair value of equity securities in 2018

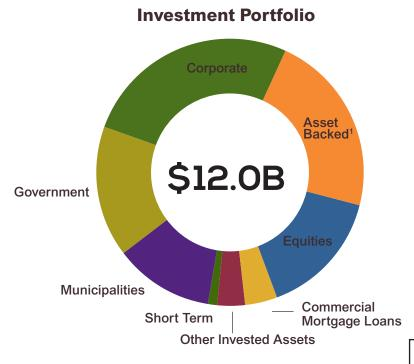
	2018		2017
Property	Casualty/Other	Total	Total
57.0%	71.1%	66.9%	64.3%
40.9	0.7	12.7	15.3
(7.2)	(6.6)	(6.8)	(6.5)
90.7	65.2	72.8	73.1
32.7	32.5	32.6	33.8
123.4%	97.7%	105.4%	106.9%
	57.0% 40.9 (7.2) 90.7 32.7	Property Casualty/Other 57.0% 71.1% 40.9 0.7 (7.2) (6.6) 90.7 65.2 32.7 32.5	Property Casualty/Other Total 57.0% 71.1% 66.9% 40.9 0.7 12.7 (7.2) (6.6) (6.8) 90.7 65.2 72.8 32.7 32.5 32.6

Strong, **Diverse Underwriting & Investments**

Gross Written Premiums - for the year ended December 31, 2018

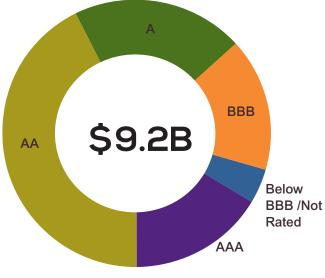


As of December 31, 2018



¹Includes Government Backed Securities

Fixed Maturity Ratings



Average Credit Rating AA-Rated A- or better 79.9% Munis Rated A- or better 95.1%

Contacts

North America

NEW YORK

One Liberty Plaza 165 Broadway New York, New York 10006 T: 212 365 2200

CHICAGO

200 South Wacker Suite 900 Chicago, Illinois 60606 T: 312 416 6600

HAMILTON

Par-La-Ville Place, 5th Floor 14 Par-La-Ville Road Hamilton. Bermuda T: 441 533 8646

MOUNT LAUREL

1120 Route 73, Suite 400 Mt. Laurel. New Jersev 08054 T: 212 266 4465

OVERLAND PARK

7500 College Blvd., Suite 1100 Overland Park. Kansas 66210 T: 913 319 2510

SAN FRANCISCO

Three Embarcadero Center Suite 2340 San Francisco. California 94111 T: 415 399 5900

STAMFORD

5th Floor 9 West Broad Street Stamford Connecticut 06905 T: 203 251 7300

TORONTO

95 Wellington Street West Suite 1110, P.O. Box 3 Toronto, Ontario M5J 2N7 T: 416 649 5300

Latin America

ΜΙΔΜΙ

600 Brickell Avenue Suite 2900 Miami, Florida 33131 T: 786 437 3900

BUENOS AIRES

Juana Manso 555 - 2° F (C1107CBK), Ciudad Autónoma de Buenos Aires, Argentina T: (5411) 5296 3500

PANAMA CITY

Torre Panamá – Piso 26 Blvd. Costa del Este y Ave. La Rotonda, Panamá, República de Panamá T: (507) 282 6900

RIO DE JANEIRO

Rua da Candelaria 65 210 andar Rio de Janeiro, Brasil 20091-020 T: (55) 21 2127 2700

Europe & Middle East

LONDON

Corn Exchange, 55 Mark Lane London, United Kingdom EC3R 7NE T: (44) 207 204 8600

MUNICH

Promenadeplatz 8, 80333 Munich, Germany T: (49) 89 45237 7910

PARIS

52, rue de la Victoire Paris 75009. France T: (33) 1 4006 1200

ZURICH

Sihlstrasse 38 P.O. Box 8021 Zurich, Switzerland T: (41) 44 227 6100

DUBAI

Office No.19. Level 1 Gate Village Building 3 **Dubai International** Financial Centre P.O. Box 127676 Dubai, UAE T: (971) 4 401 9103

Asia Pacific

HONG KONG

3303 The Lee Gardens 33 Hysan Avenue Causeway Bay Hong Kong S.A.R. People's Republic Of China T: (852) 2574 0231

SHANGHAI

Representative Unit 2307-08, Shanghai IFC II, No. 8, Century Avenue Pudong New Area, Shanghai 200120 People's Republic Of China T: (86 21) 5031 2671/5

SINGAPORE

12 Marina View Asia Square Tower 2, Level 23-03 Singapore 018961 T: (65) 6589 8282

SYDNEY

Level 21, Australia Square 264 George Street Sydney NSW 2000 Australia T: (61) 2 9274 3061

TOKYO

2202 Marunouchi Eiraku Building, 1-4-1, Marunouchi, Chiyoda-ku Tokyo 100-0005, Japan T: (81) 3 5293 5151

Africa

JOHANNESBURG

Representative M S Upson & Associates 1st Floor, Dalmore, Kildrummy Office Park 1 Umhlanga Avenue, Paulshof, 2191 Johannesburg, South Africa T: (27) 11 797 1500



